UPPER (INLET) MANIFOLD LAYOUT

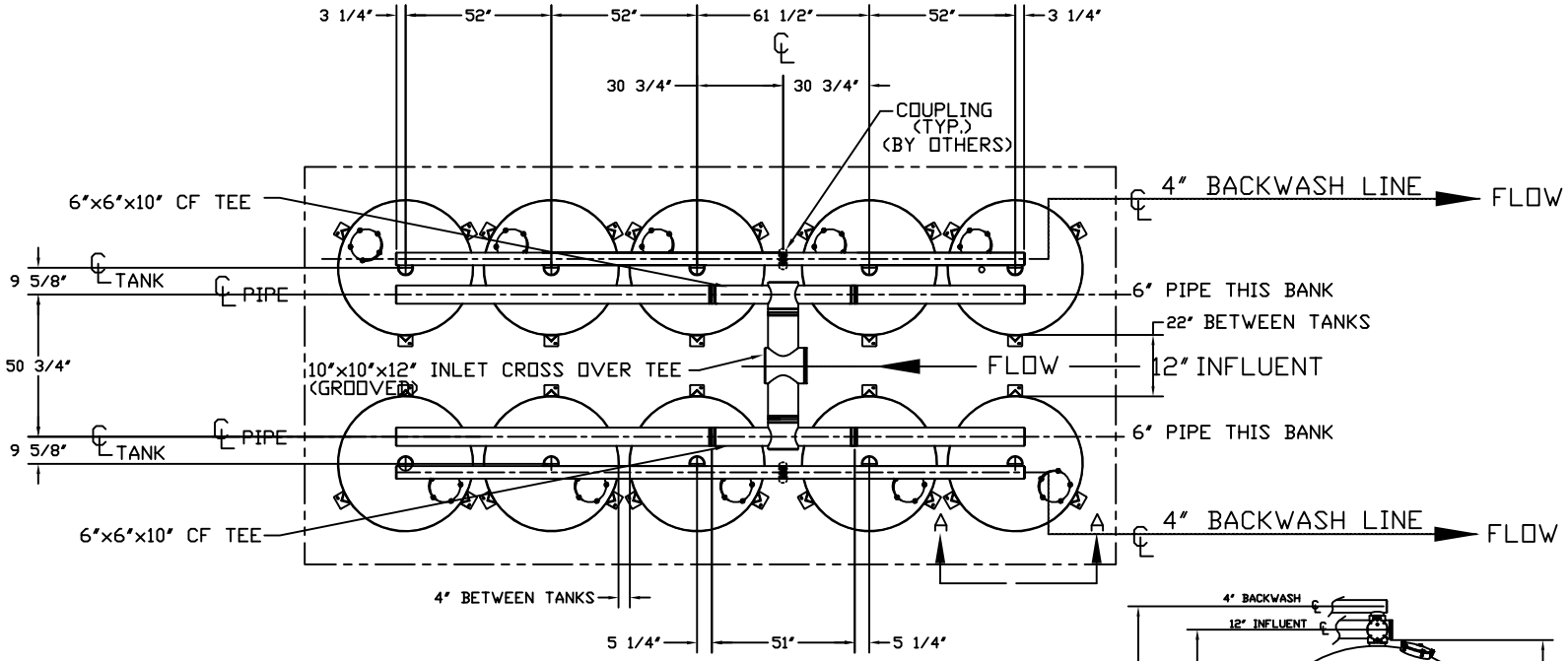

GOLF 48WW-10-H LAYOUT

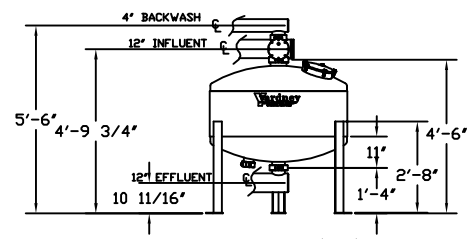

SECTION A-A

LOWER (OUTLET) MANIFOLD LAYOUT

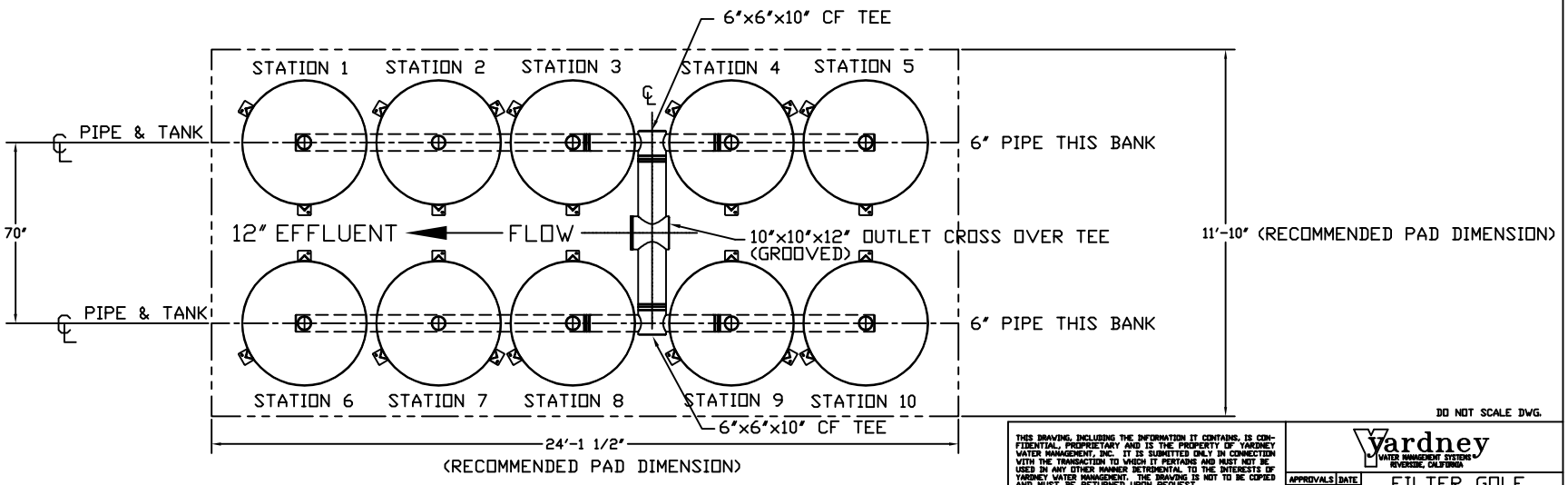

DO NOT SCALE DWG.

THIS DRAWING, INCLUDING THE INFORMATION IT CONTAINS, IS CONFIDENTIAL, PROPRIETARY AND IS THE PROPERTY OF YARDNEY WATER MANAGEMENT, INC. IT IS SUBMITTED ONLY IN CONNECTION WITH THE TRANSACTION TO WHICH IT PERTAINS AND MUST NOT BE USED IN ANY OTHER MANNER DETRIMENTAL TO THE INTERESTS OF YARDNEY WATER MANAGEMENT. THE DRAWING IS NOT TO BE COPIED AND MUST BE RETURNED UPON REQUEST.
COPYRIGHT YARDNEY WATER MANAGEMENT SYSTEMS, 1994

SYM	REVISIONS	BY	DATE	APP
C	DRAWN SECTION VIEW TO NEW DESIGN MANWAY	DTO	9-08	APP
B	DRAWN TO SCALE	DTC	8-04	APP
A	6x6x10 TEES WERE 1/2" LONGER.	KAT	2-98	APP

Yardney WATER MANAGEMENT SYSTEMS RIVERSIDE, CALIFORNIA

APPROVALS	DATE
DRAWN BY: DENISON	4-11-91
CHECKED BY:	
APPROVED BY:	
ARCHITECTURAL SCALE: NONE	
USED ON:	

FILTER GOLF 4816-10

SIZE	DRAWING NO:	REV:
D	9015481610	C

SCALE: NONE DWG NO: SYSTEMS\GOLF MEDIA SHEET 1 OF 1